

Colloidal Microgels - Untapped Potential?

Martin J Snowden*

Editorial

Faculty of Engineering and Science, University of Greenwich at Medway, Chatham Maritime, Kent, ME4 3HQ, UK

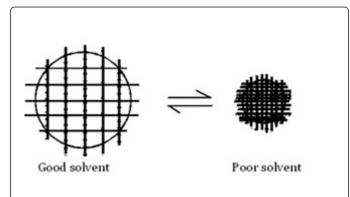
*Corresponding author: Martin J Snowden, Faculty of Engineering and Science, University of Greenwich at Medway, Chatham Maritime, Kent, ME4 3HQ, UK, Tel: 01634 883026; E-mail: M.J.Snowden@greenwich.ac.uk

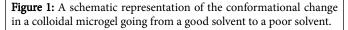
Rec date: July 19, 2016; Acc date: July 23, 2016; Pub date: July 25, 2016

Copyright: © 2016 Snowden MJ. This is an open-access article distributed under the terms of the Creative Commons Attribution License, which permits unrestricted use, distribution, and reproduction in any medium, provided the original author and source are credited.

Editorial

Colloidal microgels are discrete cross-linked polymeric nanoparticles that may be prepared from a range of different monomer types [1]. These monomers may confer dispersion sensitivity to a wide range of stimuli including temperature, pH, salinity and the addition of co-solvents [2]. Microgels are spherical and are typically in the size range from 50 nm up to 1000 nm. They are prepared by a polymerization of a monomer or monomers in the presence of a crossliner. By varying the ratio of the cross-linker to monomer they can be prepared having either a relatively tight structure or a relatively lose one. What makes microgels of great interest is their ability to undergo a conformational change in response to a stimulus of the aforementioned structure. In a "good" solvent environment microgels expand to maximise the polymer-solvent interaction and in a "poorer" solvent they contract. This conformational change is usually reversible and is illustrated schematically in Figure 1.





In an expanded conformation the interstitial spaces in the microgels are filled with solvent and sometimes when used as a delivery system also small solutes [3]. When the solvent conditions worsen the polymer-polymer interactions dominate over the polymer-solvent. As a result the solvent is excluded from the interstitial spaces and the microgel shrinks. As microgels are spheres and the volume reduces by the cube of the radius, this exclusion of solvent can result in a large particle volume change. The volume change is illustrated in Figure 2. As a result of these dramatic volume changes microgels have interesting viscosity characteristics and stability behavior.

At concentrations of the order of 5% and above colloidal microgels in their expanded conformation have the viscosity of putty with all of the solvent located within their internal structure.

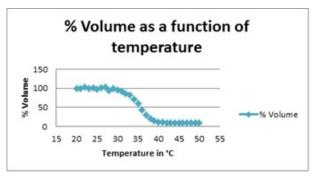


Figure 2: The volume change of a poly(N-isopropylacrylamide) microgel in water as a function of temperature.

Following a conformational change the microgel releases the solvent and the viscosity decreases significantly with the dispersion becoming mobile. This process is fully reversible by e.g. in the case of poly(Nisopropylacrylamide) microgels at low temperature e.g. 20°C they are putty like and at 40°C they become very mobile.

With respect to colloid stability, in a swollen conformation the microgels are effectively solvent matched in terms of their Hamaker constant hence they have no van der Waals attractive forces. In effect therefore colloidal microgels in their swollen conformation are almost always colloidally stable and hence dispersed. When the microgel is in a collapsed confirmation, the solvent is largely excluded and the particles become hard sphere like. As a result the microgels maybe readily aggregated by either a DLVO mechanism or by depletion forces [3].

Finally colloidal microgels behave like micro sponges, absorbing solvent and solutes, including drugs, and release them when squeezed i.e. their conformation changes.

In colloidal microgels we have the opportunity to custom prepare particles with interesting viscosity characteristics, tunable dispersibility and a controllable delivery system. Such materials should find a wide range of useful commercial applications.

References

- Murray MJ, Snowden MJ (1995) The preparation, characterisation and applications of colloidal microgels. Advances in colloid and interface science 54: 73-91.
- 2. Snowden MJ, Chowdhry BZ, Vincent B, Morris GE (1996) Colloidal copolymer microgels of N-isopropylacrylamide and acrylic acid: pH, ionic

strength and temperature effects. Journal of the Chemical Society, Faraday Transactions 92: 5013-5016.

3. Thorne JB, Vine GJ, Snowden MJ (2011) Microgel applications and commercial considerations. Colloid and Polymer Science 289: 625-646.

Page 2 of 2