

Research Article

Synthesis and SAR Studies of New Oxadiazole-2-oxide Derivatives with Remarkable *In Vitro* Activity against *Schistosoma japonicum*

C M A Gause M¹, Wen-Hua F¹, Li-Jun S², Chuan-Xin Y² and Bainian F¹

¹School of Pharmaceutical Science, Jiangnan University, Wuxi 214122, China

²Key Laboratory on Technology for Parasitic Disease Prevention and Control, Ministry of Health, Jiangsu Institute of Parasitic Diseases, Wuxi 214064, China

Abstract

Schistosomiasis is the most neglected tropical disease in the world now where every day more and more people are being affected. The only approved drug Praziquantel (PZQ) that could not prevent re-infection but only effective against adult worms. Resistance of PZQ has been found in some areas, so an alternative drug would be needed as a substitute. Oxadiazole-2-oxide has been proven as potential anti schistosomal agents in which they kill both adult and juvenile worms. We synthesized 25 novel oxadiazole-2-oxide analogues and check their *in vitro* activity on adult *Schistosoma japonicum*. In here, all of them showed better *in vitro* activity than praziquantel and 1, 2, 5-oxadiazole-2-oxide. Compounds **16, 17, 20, 23** and **24** showed excellent activity even in low concentration and short time period. There are no differences found while checking their *in vitro* activity against male and female worms. Some new functional groups would be synthesized here may lead us to the new treatment of schistosomiasis. The synthesis and structure activity relationship (SAR) studies of oxadiazole-2-oxide analogues with activity against *S. japonicum* can help us to design some more new derivatives to find out better activity and potential candidate. Some of these compounds could be used to develop new anti-schistosomal drugs while the mechanism of these compounds still needs to found.

Keywords: *Schistosoma japonicum*; Oxadiazole-2-oxide analogues; Antischistosomal activity; Neglected tropical disease

Abbreviations

DIBAl-H: Diisobutylaluminium Hydride; TGR: Thioredoxin Glutathione Reductase; SjTGR: *S. japonicum* Thioredoxin Glutathione Reductase; THF: Tetrahydrofuran; n-BuLi: n-Butyllithium; PPh₃: Triphenylphosphine; DMSO: Dimethyl Sulphoxide; PZQ: Praziquantel; NO: Nitric Oxide; SAR: Structure-activity Relationship

Introduction

Schistosomiasis (also known as bilharzia) is a vector-borne parasitic disease caused by trematode flatworms of the genus Schistosoma. It has affected more than 250 million people all over the world [1,2]. It is still a neglected tropical disease because of various control effects did not work well. Mostly, three species are responsible for particular relevance; Schistosoma mansoni, which is endemic in Africa, the Arabian Peninsula, South America and the Caribbean, Schistosoma haematobium, which occurs in Africa and the Arabian Peninsula, and Schistosoma japonicum, which is only restricted to China, the Philippines and Indonesia [3,4]. The only World Health Organization (WHO) recognized drug Praziquantel (PZQ) cannot stop reinfection and doesn't work against juvenile schistosomiasis [5]. However, the mechanism of action of PZQ is still unidentified although data shown it causes schistosomes to develop tetanic contractions and tegumental vacuoles; affected worms lose their hold on the vein wall, and then washed upstream to the liver and die [6-8]. Several PZQ-resistant isolates already have identified [9,10]. There have been several studies to modify PZQ, but have yet to reach clinical trials [11]. So, there are needs of new targets and drugs those can work both in adult and juvenile schistosomiasis. 1,2,5-Oxadiazole-2-oxide was identified by a group of scientist as new drug leads against Schistosoma japonica as well as other species, where thioredoxin glutathione reductase (TGR) showed new potential molecular target [5,12]. Before, it was believed that oxadiazole-2-oxide activity depends on NO production but later find out, there might be other targets and mechanisms than NO production or inhibition of SjTGR activity [12,13].

As a preventive drug, praziguantel is not useful at all [14]. It also shows some side effects such as dizziness, rash, nausea, abdominal pain, pruritus, headache and drowsiness which could be connected with the result of worm death than the drug itself [15,16]. The shortcoming of PZQ is the circumstance that it is not active against juvenile schistosomes [17,18]. Oxamniquine is an aminoethyltetrahydroquinolone derivative, which is effective only against S. mansoni, generally the adult worms, and male worms are more sensitive to the drug [19]. However, a combination therapy for acute S. japonicum has failed to improved treatment efficacy compared with PZQ alone [20]. World Health Organization (WHO) approved six vaccine candidates until now which are still in trial phase [21]. There is an urgent need for integrated control programs and preventive chemotherapy. Therefore, we became interested in the synthesis of oxadiazole-2-oxide analogues to find out some new potential antischistosomal agents. We designed and synthesis some novel oxadiazole-2-oxide to target Schistosoma japonicum, where they have good killing activity. It did not inhibit the activity of SjTGR, so we found some new functional groups. Amine functional group could be a new lead of drug for treatment of Schistosoma japonicum, where the halogen contains oxadiazole-2-oxide showed good killing activity. These could be a new drug leads for the treatment and control

*Corresponding authors: Bainian F, School of Pharmaceutical Science, Jiangnan University, Wuxi 214122, China, E-mail: fengbainian@jiangnan.edu.cn

Chuan-Xin Y, Key Laboratory on Technology for Parasitic Disease Prevention and Control, Ministry of Health, Jiangsu Institute of Parasitic Diseases, Wuxi 214064, China, E-mail: chxnyu@163.com

Received January 16, 2017; Accepted February 01, 2017; Published February 08, 2017

Citation: C M A Gause M, Wen-Hua F, Li-Jun S, Chuan-Xin Y, Bainian F (2017) Synthesis and SAR Studies of New Oxadiazole-2-oxide Derivatives with Remarkable *In Vitro* Activity against *Schistosoma japonicum*. J Microb Biochem Technol 9: 535-543. doi: 10.4172/1948-5948.1000339

Copyright: © 2017 Gause M, et al. This is an open-access article distributed under the terms of the Creative Commons Attribution License, which permits unrestricted use, distribution, and reproduction in any medium, provided the original author and source are credited.

J Microb Biochem Technol, an open access journal ISSN: 1948-5948

of schistosomiasis. In here, we checked the *in vitro* activity against *Schistosoma japonicum*; maybe it will have effect other species too.

Materials and Methods

Experimental

Chemistry: All the chemicals were reagent grade and used as purchased. Some chemicals were stored in the laboratory as per chemical indication. ¹H-NMR spectra (400 MHz) were recorded on a bruker AVII 400 MHz spectrometer. The chemical shifts were reported in (ppm) using the 7.26 signal of CDCl₃ (¹H-NMR) as internal standards. ¹³C-NMR spectra (100 MHz) were recorded on a bruker AVII 100 MHz spectrometer. The chemical shifts were reported in (ppm) using the 7.0 signal of CDCl₃ (¹³C-NMR) as internal standards.

Procedure for the Preparation of Compound 2-10.

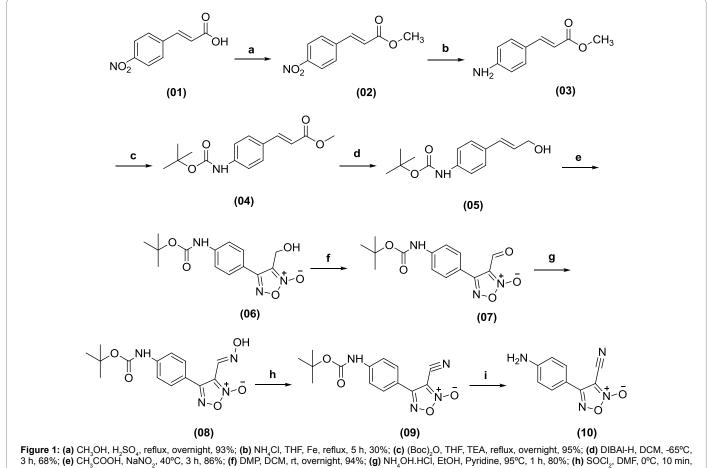
(E)-methyl 3-(4-nitrophenyl)acrylate (2): Compound 1 (25 g, 120 mmol) dissolved in 125 ml methanol, stirred until the material dissolved. Then H_2SO_4 (conc.) (2 g) was added slowly. Then reflux the solution overnight until the material consumed well. After check the TLC, filtered the solution to get the compound 2 (25 g, Yield=93%). ¹H-NMR (400 MHz, CDCl₃) & 3.84 (s, 3H), 6.57 (d, *J*=16.0 Hz, 1H), 7.66-7.71 (m, 2H), 7.23 (d, *J*=16.0 Hz, 1H), 8.24-8.27 (m, 2H).

(E)-methyl 3-(4-aminophenyl)acrylate (3): Compound 2 (20 g, 100 mmol) was dissolved in 160 ml of THF and 80 ml of methanol

and stirred. NH₄Cl (48 g, 900 mmol) dissolved in 80 ml of water and the solution was added. Then add Fe (21.5 g, 400 mmol) and stirred. The reaction mixture was refluxed about 5 h. Afterwards check the TLC, filtered the solution. The solvent was poured into NaHCO₃ (aq.), to make pH-8, extracted with EtOAc, washed with water and brine/ dried over Na₂SO₄. Then concentrated the organic phase to develop compound **3** (5.25 g, Yield=30%). ¹H-NMR (400 MHz, CDCl₃) δ : 3.74 (s, 3H), 3.96 (d, *J*=3.2 Hz, 2H), 6.24 (d, *J*=16.0 Hz, 1H), 6.64-6.66 (m, 2H), 7.26-7.36 (m, 2H), 7.61 (d, *J*=16.0 Hz, 1H).

(E)-methyl 3-(4-(tert-butoxycarbonylamino)phenyl)acrylate (4): Compound 3 (5 g, 28 mmol) and Di-tert-butyl dicarbonate(Boc anhydride) (12.3 g, 56 mmol) dissolved in 50 ml dry THF and stirred. Then added 40 ml of Triethylamine and heated reflux overnight. After checking the TLC, concentrated to get the crude product. The crude product was then chromatographed (10:1- petroleum ether/EtOAc) to afforded compound 4 (6.8 g, Yield=95%). ¹H-NMR (400 MHz, CDCl₃) δ : 1.52 (s, 9H), 3.80 (s, 3H), 6.35 (d, *J*=16.0 Hz, 1H), 6.66(s, 1H), 7.38-7.47 (m, 4H), 7.64 (d, *J*=16.0 Hz, 1H).

(E)-tert-butyl 4-(3-hydroxyprop-1-enyl)phenylcarbamate (5): Compound 4 (7 g, 25 mmol) dissolved in 70 ml DCM at -65°C and stirred. Then DIBAl-H (8.97 g, 63 mmol) added drop wise. After finish the dropping, stirred the solution at RT for 3 h. Afterwards check the TLC, the reaction was quenched with $KNaC_4H_4O_6$ · $4H_2O$, extracted with EtOAc, washed with water and brine/dried over Na_5O_4 . Then



rt, 1 h, 80%; (i) TFA, DCM, 0°C, 5 min, rt, 5 h, 82%.

concentrated the organic phase to get compound 5 (4.25 g, Yield=68%). ¹H-NMR (400 MHz, CDCl₃) & 1.52 (s, 9H), 4.29-4.32 (m, 2H), 6.24-6.31 (m, 1H), 6.51 (s, 1H), 6.53-6.58 (m, 1H), 7.32 (s, 4H).

4-(4-tert-butoxucarbonylamino)phenyl)-3-(hydroxymethyl)-1,2,5-oxadiazole-2-oxide(6): Compound **5** (3 g, 12 mmol) was dissolved in 50 ml of acetic acid and stirred. Then a solution of NaNO₂ (2.08 g, 30 mmol) was added drop wise in 20 ml of water,

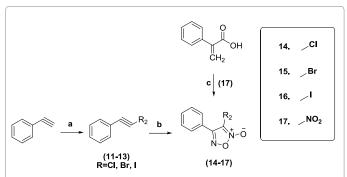


Figure 2: (b) NaNO₂, H₂SO₄,DME, -5C, rt, overnight, 29-30%; (c) NaNO₂, H₂SO₄, DCE, 50°C, 1h, 71%.

the reaction mixture was stirred at 40°C for 3 h. After that check the TLC, the reaction residue was poured into NaHCO₃(aq.), to make p^H-7, extracted with EtOAc, washed with water and brine/dried over Na₂SO₄ and concentrated to get the crude product. The crude product was then chromatographed (10:1- petroleum ether/EtOAc) to afforded compound **6** (3.2 g, Yield=86%). ¹H-NMR (400 MHz, CDCl₃) &: 1.54 (s, 9H), 4.75 (d, *J*=6.4 Hz, 2H), 7.53-7.56 (m, 2H), 7.74-7.77 (m, 2H); ¹³C-NMR (100 MHz, CDCl₃) &: 28.5, 52.6, 80.1, 115.5, 118.7, 120, 128.8, 142.9, 153.1, 157.3.

4-(4-(tert-butoxycarbonylamino)phenyl)-3-formyl-1,2,5oxadiazole-2-oxide (7): Compound **6** (3.2 g, 10 mmol) dissolved in 50 ml of DCM and Dess Martin Periodinane (5.3 g, 12 mmol) was added. The solution was stirred overnight at RT. After checking the TLC, the solution was filtered, the filtered cake was washed with DCM twice. Combine the filtrate, washed with NaHCO₃ (aq.), extracted with EtOAc, washed with water and brine/dried over Na₂SO₄ and concentrated to get compound **7** (3 g, Yield=94%). ¹H-NMR (400 MHz, CDCl₃) δ : 1.47 (s, 9H), 4.05 (q, *J*=8.0 Hz, 1H), 7.43-7.48 (m, 2H), 7.80-7.83 (m, 2H).

(E) - 4 - (4 - (tert - butoxycarbonylamino) phenyl) - 3 - ((hydroxyimino) methyl) - 1,2,5 - oxadiazole - 2-oxide (8): Compound 7 (3 g, 9 mmol) was dissolved in 10 ml of Ethanol and stirred. Then $NH_4OH.HCl$ (857 mg, 12 mmol) and Pyridine (1.01 g, 12 mmol) was added. The solution was stirred at 95°C for 1 h. TLC showed that the

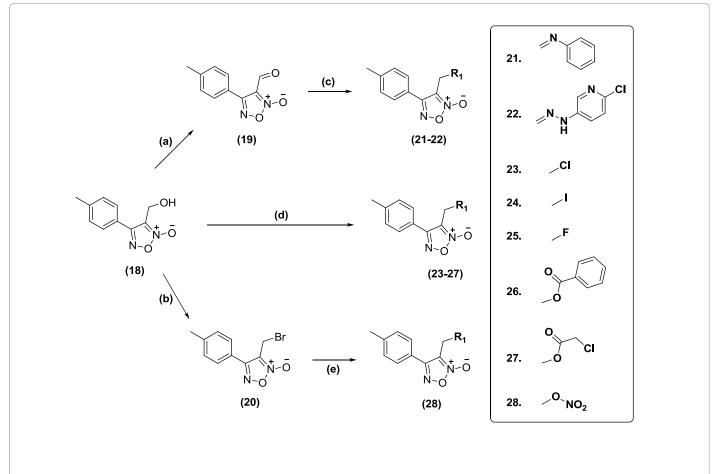


Figure 3: Synthesis of compounds 19-28. Reagents and condition: (a) DMP, DCM, rt, overnight, 90%; (b) PBr₃, DCM, 0°C, 2h, 68%; (c) CH₃OH, rt, 2h, 40-59%; (d) aromatic compounds, DCM, 0°C-rt, 2h-5h, 73-80%; (e) AgNO₃, CH₃CN, Light protected, 70°C, 5h, 64%.

Citation: C M A Gause M, Wen-Hua F, Li-Jun S, Chuan-Xin Y, Bainian F (2017) Synthesis and SAR Studies of New Oxadiazole-2-oxide Derivatives with Remarkable *In Vitro* Activity against *Schistosoma japonicum*. J Microb Biochem Technol 9: 535-543. doi: 10.4172/1948-5948.1000339

Compound			Number of	Killing Activity*		
	Structure	Conc. (µm)	Worms	24 h	48 h	72 h
1640	-	-	8	0.00%	0.00%	0.00%
1% DMSO	-	-	9	0.00%	0.00%	0.00%
PZQ	0	10	8	0.00%	0.00%	0.00%
		25	7	14.3%	28.6%	42.9%
		50 100	9 7	22.2%	22.2% 42.9%	44.4% 71.4%
,2,5-Oxadiazole-2- oxide		10	9	0.00%	0.00%	11.1%
		25	8	75.0%	100%	100%
	N-O	50	8	100%	100%	100%
			0	10070	10070	10070
		100	8	100%	100%	100%
06		10	8	0.00%	0.00%	0.00%
		25	8	0.00%	0.00%	25%
		50	10	0.00%	40.0%	40.0%
	N-O N-O	100	8	0.00%	75.0%	100%
		10	8	0.00%	0.00%	0.00%
		25	8	0.00%	50.0%	75.0%
		50	8	50.0%	100%	100%
09	N-O	100	8	50.0%	100%	100%
10	H ₂ N N	10	8	0.00%	0.00%	50.0%
		25	10	0.00%	40.0%	60.0%
		50	8	75.0%	100%	100%
	N-O N-O	100	8	100%	100%	100%
	\sim	10	10	0.00%	0.00%	0.00%
14	CI CI	25	8	0.00%	50.0%	50.0%
		50	8	0.00%	100%	100%
	N-O N-O	100	8	75.0%	100%	100%
15		10	8	0.00%	0.00%	0.00%
	Br	25	8	0.00%	0.00%	0.00%
		50	8	0.00%	0.00%	0.00%
	N-O N-O	100	8	75.0%	100%	100%
		10	8	0.00%	75.0%	100%
		25	8	100%	100%	100%
16		50	8	100%	100%	100%
	N-O N-O	100	8	100%	100%	100%
17		10	10	0.00%	40.0%	40.0%
	NO ₂	25	8	50.0%	100%	100%
		50	10	100%	100%	100%
	Ū_Ā_Ō	100	8	100%	100%	100%

Citation: C M A Gause M, Wen-Hua F, Li-Jun S, Chuan-Xin Y, Bainian F (2017) Synthesis and SAR Studies of New Oxadiazole-2-oxide Derivatives with Remarkable *In Vitro* Activity against *Schistosoma japonicum*. J Microb Biochem Technol 9: 535-543. doi: 10.4172/1948-5948.1000339

					1	
	Br	10	8	0.00%	75.0%	100%
20		25	9	66.7%	100%	100%
	ν. ν. ν. ν. ν. ν. ν.	50	10	100%	100%	100%
	N-O	100	8	100%	100%	100%
		10	8	0.00%	0.00%	0.00%
		25	10	0.00%	0.00%	0.00%
21		50	8	0.00%	0.00%	50.0%
	N-Q N-O	100	8	100%	100%	100%
		10	8	0.00%	0.00%	25.0%
22		25	8	0.00%	0.00%	25.0%
		50	8	0.00%	0.00%	25.0%
	N-O	100	8	25.0%	25.0%	100%
23	,Cl	10	9	0.00%	66.7%	77.8%
		25	9	44.4%	100%	100%
		50	8	100%	100%	100%
	N-O	100	8	100%	100%	100%
24		10	8	0.00%	0.00%	0.00%
		25	8	100%	100%	100%
		50	10	100%	100%	100%
	N-0 N-0	100	8	100%	100%	100%
25		10	8	0.00%	0.00%	0.00%
		25	8	0.00%	0.00%	0.00%
		50	8	0.00%	0.00%	0.00%
	N-O N-O	100	8	0.00%	50.0%	50.0%
26		10	8	0.00%	0.00%	0.00%
		25	8	0.00%	0.00%	66.7%
		50	12	0.00%	0.00%	50.0%
	N-O B	100	8	0.00%	0.00%	50.0%
27	0. <u>Cl</u>	10	10	0.00%	0.00%	0.00%
		25	8	0.00%	0.00%	0.00%
	$ \downarrow \downarrow \downarrow b$	50	10	0.00%	0.00%	0.00%
	N-O N-O	100	8	0.00%	0.00%	25.0%
	\rangle \diamond 0	10	8	0.00%	0.00%	0.00%
	$ $ $ $ $ $ $ $ $ $ $ $ $ $ $ $ $ $	25	8	75.0%	100%	100%
		50	10	100%	100%	100%
	-11	100	8	100%	100%	100%

Table 1: Worm-killing activity on S. japonicum adult worms in vitro (Only the active compound).

*Data collected by visual examination of worm movement and shape; The number of worms dead/the total number of worms observed and worms dead judged by unclear internal structure of juvenile worms with uncompleted tegument and contents overflowing radically or unclear internal structure with complete tegument, but having no motor activity during 1 min of continuous observation. The data presented are the average of three independent experiments. (1640 without any drugs in the negative control; 1% DMSO to join themaximum drug concentration of DMSO concentration; PZQ for praziquantel at different concentrations on adults killing effect, as a positive control.)

material was consumed. Then $NH_4OH.H_2O$ was added to make the pH-7, extracted with EtOAc, washed with water and brine/dried over Na_2SO_4 and concentrated to get the crude product. The crude product

was then chromatographed (10:1- petroleum ether/EtOAc) to afforded compound **8** (2.5 g, Yield=80%). ¹H-NMR (400 MHz, $CDCl_3$) δ : 1.53 (s, 9H), 7.49-7.54 (m, 2H), 7.66-7.84 (m, 2H), 8.05 (s, 1H).

Citation: C M A Gause M, Wen-Hua F, Li-Jun S, Chuan-Xin Y, Bainian F (2017) Synthesis and SAR Studies of New Oxadiazole-2-oxide Derivatives with Remarkable *In Vitro* Activity against *Schistosoma japonicum*. J Microb Biochem Technol 9: 535-543. doi: 10.4172/1948-5948.1000339

4-(4-(tert-butoxycarbonylamino)phenyl)-3-cyano-1,2,5oxadiazole-2-oxide (9): Compound **8** (2 g, 6 mmol) was dissolved in 30 ml of Dimethylformamide at 0°C and stirred. Then SOCl₂ (1.8 ml, 24 mmol) was added slowly at 0°C. Stirred at 0°C for 10 min. Then stirred at RT for 1 h. After checking the TLC, slowly added NH₃ solution then filter and concentrated to get the compound **9** (1.5 g, Yield=80%). ¹H-NMR (400 MHz, CDCl₃) δ : 1.54 (s, 9H), 7.58 (d, *J*=8.0 Hz, 2H), 7.86 (d, *J*=8.0 Hz, 2H); ¹³C-NMR (100 MHz, CDCl₃) δ : 28.5, 80.4, 108, 117.5, 118.9, 128.2, 144, 153, 155.1.

4-(4-aminophenyl)-3-cyano-1,2,5-oxadiazole-2-oxide (10): Compound **9** (1 g, 3 mmol) was dissolved in DCM and stirred at 0°C. Then add TFA (1.51 g, 13 mmol) was added at 0°C and stirred for 5 min. The solution then stirred at RT for 5 h. After checking the TLC, the reaction residue was poured into NaHCO₃ (aq.), to make pH-7, extracted with EtOAc, washed with water and brine/dried over Na₂SO₄ and concentrated to get the crude product. The crude products were then chromatographed (10:1- petroleum ether/EtOAc) to afford compound **10** (550 mg, Yield=82%). ¹H-NMR (400 MHz, CDCl₃) δ : 4.16 (s, 2H), 6.76-6.79 (m, 2H), 7.71-7.75 (m, 2H); ¹³C-NMR (100 MHz, CDCl₃) δ : 98, 108.4, 110.1, 114.2, 128.6, 153.4, 155.5.

General procedure for the preparation of compound 11-13

Phenylacetylene (6 g, 51 mmol) was dissolved in 100 ml of THF under N₂ and cooled to -78°C. n-BuLi (44 ml, 1.5 M, 66 mmol) was added drop wise. The reaction mixture was stirred at -78°C for 15 min and for further 15 min at 0°C. Then the suspension was cooled to - 78°C. For compound 11; NCS (66mmol), compound 12; NBS (66 mmol) and compound 13; a solution of I₂ in THF were added slowly. The reaction mixture was stirred for 1 h at -78°C and for another 18 h at RT. After checking the TLC, add NH₄OH.H₂O was added to make the pH-7, extracted with EtOAc, washed with water and brine/dried over Na₂SO₄ and concentrated to get the compound.

(Chloroethynyl)benzene (11): Yield=70%; ¹H-NMR (400 MHz, CDCl₃) δ: 7.28-7.36 (m, 3H), 7.43-7.51 (m, 2H).

(**Bromoethynyl)benzene (12):** Yield=77%; ¹H-NMR (400 MHz, CDCl₃) δ: 7.24-7.36 (m, 3H), 7.43-7.50 (m, 2H).

(Iodoethynyl)benzene (13): Yield=69%; ¹H-NMR (400 MHz, CDCl₃) δ : 7.31-7.37 (m, 3H), 7.50-7.54 (m, 2H).

General procedure for the preparation of compound 14-16

Compound **11~13** (1 g, 7 mmol) dissolved in 20 ml of DME at -5°C and added H_2SO_4 (14 mmol) and $NaNO_2$ (14 mmol). The solution was stirred at RT for overnight. After checking the TLC, the reaction residue was poured into NaHCO₃(aq.), extracted with EtOAc, washed with water and brine/dried over Na_2SO_4 and concentrated to get the crude product. The crude products were then chromatographed (30:1~10:1-petroleum ether/EtOAc) to afford compound **14-16**.

3-chloro-4-phenyl-1,2,5-oxadiazole 2-oxide (14): Yield=30%; ¹H-NMR (400 MHz, CDCl₃) δ: 7.47-7.74 (m, 3H), 7.82-7.88 (m, 1H), 8.16-8.22 (m, 1H).

3-bromo-4-phenyl-1,2,5-oxadiazole 2-oxide (15): Yield=29%; ¹H-NMR (400 MHz, CDCl₃) δ: 7.46-7.55 (m, 3H), 7.82-7.86 (m, 1H), 8.16-8.18 (m, 1H).

3-iodo-4-phenyl-1,2,5-oxadiazole 2-oxide (16): Yield=29%; ¹H-NMR (400 MHz, CDCl₃) δ: 7.50-7.63 (m, 3H), 7.67-7.74 (m, 1H), 8.85-8.87 (m, 1H).

Procedure for the Preparation of Compound 17 (3-nitro-4phenyl-1,2,5-oxadiazole-2-oxide)

2-Phenylacrylic acid (1 g, 6 mmol) was dissolved in 10 ml of DCE and H_2SO_4 (conc.) (9 mmol) was added. Then $NaNO_2$ (1.4 g, 21 mmol) was added slowly into the solution. The solution was stirred for 1 h at 50°C. After checking the TLC, the reaction residue was poured into Na_2CO_3 (aq.), extracted with EtOAc, washed with water and brine/dried over Na_2SO_4 and concentrated to get the crude product. The crude products were then chromatographed (15:1- petroleum ether/EtOAc) to afford compound **17** (1 g, Yield=71%). ¹H-NMR (400 MHz, CDCl₃) δ : 7.55-7.69 (m, 5H).

Procedure for the preparation of compound 18-28

3-formyl-4-p-tolyl-1,2,5-oxadiazole 2-oxide (19): Compound **18** (500 mg, 2.5 mmol) dissolved in 20 ml of DCM and Dess Martin Periodinane (1.23 gm, 3 mmol) was added. The solution was stirred overnight at RT. After checking the TLC, the solution was filtered, the filtered cake was washed with DCM twice. Combine the filtrate, washed with NaHCO₃(aq.), extracted with EtOAc, washed with water and brine/dried over Na₂SO₄ and concentrated to get compound **19** (450 mg, Yield=90%). ¹H-NMR (400 MHz, CDCl₃) & 2.38(s, 3H), 7.28 (d, *J*=8.0 Hz, 2H), 7.73 (d, *J*=8.0 Hz, 2H), 9.91 (s, 1 H).

3-(bromomethyl)-4-p-tolyl-1,2,5-oxadiazole 2-oxide (20): Compound 18 (1 g, 4 mmol) dissolved in 10 ml of DCM and cooled to 0°C. Then PBr₃ (0.5 ml, 5 mmol) was added drop wise. The solution was stirred at this temperature for 2 h. After checking the TLC, the reaction residue was poured into NaHCO₃(aq.) to make pH-7, extracted with EtOAc, washed with water and brine/dried over Na₂SO₄ and concentrated to get compound **20** (884 mg, Yield=68%). ¹H-NMR (400 MHz, CDCl₃) δ : 2.46 (s, 3H), 4.40 (s, 2H), 7.38 (d, *J*=8.0 Hz, 2H), 7.83 (d, *J*=8.0 Hz, 2H); ¹³C-NMR (100 MHz, CDCl₃) δ : 17.5, 21.5, 113.3, 122.9, 127.4, 130.3, 142.1, 155.7.

(E)-3-((phenylimino)methyl)-4-p-tolyl-1,2,5-oxadiazole 2-oxide (21): Compound 19 (100 mg, 0.5 mmol) and Phenylamine (45 mg, 0.5 mmol) dissolved in 2 ml of methanol and stirred at RT for 2 h. After checking the TLC, concentrated the solution and chromatographed (30:1- petroleum ether/EtOAc) to afford compound 21 (80 gm, Yield=59%). ¹H-NMR (400 MHz, CDCl₃) δ : 2.44 (s, 3H), 7.20-7.22 (m, 2H), 7.30-7.33 (m, 3H), 7.38-7.41 (m, 2H), 7.89-7.91 (m, 2H), 8.43 (s, 1H); ¹³C-NMR (100 MHz, CDCl₃) δ : 20.5, 113.2, 120.1, 121.8, 122.1, 127, 128.2, 128.3, 140.7, 149, 155.

(E)-3-((2-(6-chloropyridin-3-yl)hydrazono)methyl)-4-p-tolyl-1,2,5-oxadiazole 2-oxide (22): Compound 19 (100 mg, 0.5 mmol) and 2-chloro-5-hydrazinylpyridine (70 mg, 0.5 mmol) dissolved in 3 ml of methanol and stirred at RT for 2 h. After checking the TLC, filtered the solution. Filtered cake(solid) is compound 22 (64 mg, Yield=40%). ¹H-NMR (400 MHz, CDCl₃) δ : 2.49 (s, 3H), 7.13-7.19 (m, 2H), 7.35 (d, *J*=7.6 Hz, 2H), 7.71 (d, *J*=8.0 Hz, 2H), 8.01 (d, *J*=2.4 Hz, 1H), 8.13 (s, 1H)); ¹³C-NMR (100 MHz, CDCl₃) δ : 21.6, 113.4, 123.3, 124, 124.5, 129, 129.3, 134.7, 138.7, 141.8, 143.5, 155.6.

3-(chloromethyl)-4-p-tolyl-1,2,5-thiadiazole 2-oxide (23): Compound **18** (50 mg, 0.24 mmol) dissolved in 5 ml of DCM at 0°C. Then $SOCl_2$ (85 mg, 0.6 mmol) was added slowly at the same temperature. Then stirred at RT for 5 h. After checking the TLC, the reaction residue was poured into NaHCO₃(aq.) to make pH-7, extracted with EtOAc, washed with water and brine/dried over Na₂SO₄ and concentrated to get compound **23** (40 mg, Yield=74%). ¹H-NMR

J Microb Biochem Technol, an open access journal ISSN: 1948-5948

(400 MHz, CDCl₃) δ: 2.46 (s, 3H), 4.59 (s, 2H), 7.38 (d, *J*=8.0 Hz, 2H), 7.67 (d, *J*=8.0 Hz, 2H); ¹³C-NMR (100 MHz, CDCl₃) δ: 21.5, 32.8, 113, 123, 127.8, 130.3, 142.1, 156.

3-(iodomethyl)-4-p-tolyl-1,2,5-thiadiazole 2-oxide (24): Compound 18 (50 mg, 0.24 mmol) dissolved in 5 ml of DCM and added PPh₃ (94 mg, 0.35 mmol) and stirred for 5 min. Then imidazole (21 mg, 0.3 mmol) was added and stirred another 5 min and cooled it down to 0°C. Then add I₂ (182 mg, 0.7 mmol) was added slowly and stirred at RT for 2 h. After checking the TLC, the reaction residues was poured into water, extracted with EtOAc, washed with water and brine/dried over Na₂SO₄ and concentrated to get the crude product. The crude products were then chromatographed (5:1- petroleum ether/EtOAc) to afford compound **24** (60 mg, Yield=79%). 'H-NMR (400 MHz, CDCl₃) δ : 2.46 (s, 3H), 4.25 (s, 2H), 7.39 (d, *J* = 8.0 Hz, 2H), 7.65 (d, *J*=8.0 Hz, 2H); ¹³C-NMR (100 MHz, CDCl₃) δ : 13.6, 21.6, 114.7, 123.2, 127.4, 130.3, 142, 155.2.

3-(fluoromethyl)-4-p-tolyl-1,2,5-thiadiazole 2-oxide (25): Compound **18** (100 mg, 0.5 mmol) was dissolved in 5 ml of DCM at 0°C and 1 drop of methanol was added and stirred. Then DAST (619 mg, 4 mmol) was added slowly at this temperature. The solution was stirred at 0°C for 1 h. After checking the TLC, the reaction residues was poured into water, extracted with EtOAc, washed with water and brine/dried over Na₂SO₄ and concentrated to get the crude product. The crude products were then chromatographed (10:1- petroleum ether/EtOAc) to afford compound **25** (80 mg, Yield=79%). ¹H-NMR (400 MHz, CDCl₃) δ : 2.45 (s, 3H), 5.40 (d, *J*=48.0 Hz, 2H), 7.36-7.39 (m, 2H), 7.65-7.69 (m, 2H); ¹³C-NMR (100 MHz, CDCl₃) δ : 21.5, 72.7, 111.2, 123, 127.5, 130.2, 142.2, 156.9.

3-(benzoyloxymethyl)-4-p-tolyl-1,2,5-oxadiazole 2-oxide (26): Compound **18** (50 mg, 0.24 mmol) and Benzoyl Chloride (40 mg, 0.3 mmol) was dissolved in 3 ml of DCM and stirred. Then add TEA (36 mg, 0.35 mmol) was added and stirred at RT for 5 h. After checking the TLC, the reaction residues was poured into water, extracted with EtOAc, washed with water and brine/dried over Na_2SO_4 and concentrated to get the crude product. The crude products were then chromatographed (10:1- petroleum ether/EtOAc) to afford compound **26** (60 mg, Yield=80%). ¹H-NMR (400 MHz, CDCl₃) δ : 2.42 (s, 3H), 5.38 (s, 2H), 7.32-7.34 (m, 2H), 7.43-7.47 (m, 2H), 7.54-7.66 (m, 3H), 7.99-8.00 (m, 2H); ¹³C-NMR (100 MHz, CDCl₃) δ : 21.5, 54.8, 111.3, 123.2, 127.5, 128.6, 128.7, 129.9, 130.1, 133.8, 142, 156.8, 165.7.

3-((2-chloroacetoxy)methyl)-4-p-tolyl-1,2,5-oxadiazole 2-oxide (27): Compound **18** (50 mg, 0.24 mmol) and Chloroacetyl chloride (40 mg, 0.3 mmol) was dissolved in 3 ml of DCM and stirred. Then add TEA (36 mg, 0.35 mmol) and stirred at RT for 5 h. After checking the TLC, the reaction residues was poured into water, extracted with EtOAc, washed with water and brine/dried over Na₂SO₄ and concentrated to get the crude product. The crude products were then chromatographed (10:1-petroleum ether/EtOAc) to afford compound **27** (50 mg, Yield=73%). ¹H-NMR (400 MHz, CDCl₃) δ : 2.45 (s, 3H), 4.11 (s, 2H), 5.25 (s, 2H), 7.35-7.36 (m, 2H), 7.57-7.59 (m, 2H); ¹³C-NMR (100 MHz, CDCl₃) δ : 21.5, 40.2, 55.6, 110.7, 123, 127.5, 130.2, 142.1, 156.7, 166.6.

3-(nitrooxymethyl)-4-p-tolyl-1,2,5-thiadiazole 2-oxide (28): Compound 20 (50 mg, 0.19 mmol) was dissolved in 2 ml of Acetonitrile and AgNO₃ (75 mg, 0.7 mmol) was added into a flask protected from light. The suspension was stirred for 5 h at 70°C. After cooling to room temperature, the solution was filtered, the solvent was concentrated, then extracted with EtOAc, the water phase washed again with two times, then combine the organic phase and brine/dried over Na $_2$ SO $_4$ and concentrated to get compound **28** (30 mg, Yield=64%). ¹H-NMR (400 MHz, CDCl₃) δ :: 2.46 (s, 3H), 5.49 (s, 2H), 7.37 (d, *J*=8.0 Hz, 2H), 7.57 (d, *J*=8.0 Hz, 2H); ¹³C-NMR (100 MHz, CDCl₃) δ : 21.5, 61.8, 108.9, 122.6, 127.5, 130.3, 142.4, 156.7.

Parasites killing activity of compounds 2-28 on Schistosoma japonicum adult worms in vitro: Compounds 2-28 solutions and praziquantel were prepared by dissolving 1 mg of the drugs in 0.4 ml dimethyl sulfoxide (DMSO) and by adding 0.6 ml RPMI 1640 medium. S. japonicum worms obtained from mice (C57BL/6, female, 22-24 g, each of them was infected with 50 cercariae) were washed in RPMI 1640 medium, kept at pH 7.5 with HEPES 20 mM and supplemented with penicillin (100 UI/ml), streptomycin (100 mg/ml) and 10% fetal bovine serum (FBS, Gibco). Centrifugation was performed for 1 min at 1500 rpm. After centrifugation, the supernatant solution was removed. The cercariae at the bottom were washed twice and resuspended with RPMI 1640. Approximately 8-20 cercariae (1 ml of the resuspension medium) were added to one well in a 24 well culture plate. They were incubated overnight at 37°C with 5% CO, and then different concentrations of compounds 2-28 (10, 25, 50, 100 μ M) diluted with RPMI 1640 medium were added. Control worms were treated with equal volumes of RPMI 1640 or DMSO, and worms treated with 10, 25, 50, 100 µM praziguantel were also observed. The worm mobility, tegumental alterations and parasite survival were monitored under an inverted microscope (Leica, Wetzlar, Germany) at 24, 48 and 72 H. Parasite death was defined as having no motor activity during 2 min of continuous observation as well as morphological and tegumental alterations. The tests were repeated two times when compounds showed worm killing activity below the concentration of 100 μ M.

Results

Chemistry

As shown in Figure 1, we designed compound **10** with adding amine functional group to position 1 substitution and examined the worm killing activities against *Schistosoma japonicum*. During the chain reaction, we found compound **6** and compound **9** also have worm killing activities against *Schistosoma japonicum*.

From the Figure 1, compound 1 was esterified with methyl to develop compound 2, where it was reduced by Fe to get the compound 3. The amino was protected with $(Boc)_2O$ at $80-90^{\circ}C$ to afford the compound 4, followed by closing the ring with $NaNO_2$. The hydroxyl was oxidized with Dess-Martin Periodinane at room temperature with yield 94% to get the aldehyde. To extend compound 8 reacted with $NH_2OH.HCl$ to get the oxime, then hydrolyzed to get cyano compound 9. Finally it was deprotection with TFA to get the compound 10 with a yield of 82%.

As the earlier reports, we found that 3-(bromomethyl)-4-phenyl-1,2,5-oxadiazole 2-oxide exhibited activity against *Schistosoma japonicum*. So, we designed some new analogues changing its position 13 substitutions with different atoms. The halogenated group includes chloride (-Cl), iodide (-I), bromide (-Br), nitrogen dioxide (-NO₂). In, phenylacetylene react with a thiolate salt presence of an amine mediator with excellent yields ranging from 65-80% (Compound **11-13**). Then it was thermal isomerization with NaNO₂ and H₂SO₄ (conc.) to afford the compound **14-16**. Compound **17** obtained by domino reaction of

J Microb Biochem Technol, an open access journal ISSN: 1948-5948

acrylic acids with action of sodium nitrite NaNO₂.

After getting the activity result of Figures 1 and 2, we resynthesized and design more analogues by changing the same position 13 with halide and other atoms. The title 1,2,5-oxadiazole-2-oxide derivatives shown in Figure 3, wherein, R includes methylene chloride, methylene iodide, methylene fluoride, n-methyleneaniline, 2-chloro-5-(2-methylenehydrazinyl) pyridine, methyl benzoate, methyl 2-chloroacetate, methyl nitrate which all show worm killing activity against *Schistosoma japonicum*.

Biological activities

We checked the biological activities from compound **2-28**, among them most of the compound showed good worm killing activities. Table 1 contains the compound which is only showing activities.

Discussion

On the basis of Figures 1-3, we checked their worm killing activity. Among the 28 compounds, 16 compounds showed worm killing activity. Table 1 shows the list of that compound. Compound **6** containing a hydroxyl group killed 100.0 \pm 0.0% of worms at 100 μ M in 72 h. Continuation the chain reaction compound **7** and **8** have not shown any activity. Compound **9** with a cyano group and position 1 with Boc anhydride has also shown good worm killing activity, concentration of 50 μ M in 48 h. Compound **10** by changing the 1 position with an amine functional group also exhibits same activity. So, we believe cyano group and hydroxyl group is important factor against the killing activity.

Comparing with earlier compounds, compounds **14-16** changed the cyano group with halogen atom showed good worm killing activity ever. Compound **14** containing a chloro atom killed 100.0 \pm 0.0% of worms at 50 μ M in 48 h, while compound **15** containing bromo atom killed 100.0 \pm 0.0% of worms at 100 μ M in 48 h. Compound **16** showed excellent activity which contains an iodine atom that killed 100.0 \pm 0.0% of worms at 10 μ M in 72 h. Compound **17** containing a nitro group in position 3, also have better activity than other compounds. In here, there are no cyano groups, but still they have shown good activity against the *Schistosoma japonicum*. Halogen atom could be a new kind to treat schistosomiasis, where it killed all worms at very low concentration with very short period of time.

By increasing the ring size of oxadiazole-2-oxide analogues, Compound 21 and compound 22 contains a phenylamino and chloropyridin atom also showed worm killing activity. Following the compound 20, 23, 24 also showed best result. These compounds containing a CH₂ with Bromo, chloro, Iodine atom killed $100.0 \pm 0.0\%$ of worms. Compound 24 killed 100.0 \pm 0.0% of worms at 25 μM in 24 h. If we see the compound 16 and 24, both containing an iodine atom but compound 24 contains an additional CH, bond. We believe, iodine could have an important role in killing worms because of its low concentration of killing activity. Also, if we compare compound 15 and compound 20, bromide makes an excellent activity in which we believe its electron withdrawn group. Compound 26 and 27 have also showed better activity than PZQ. Compound 28 containing nitro-oxymethyl group killed 100.0 \pm 0.0% of worms at 25 μ M in 48 h. If we check the structure of 17 and 28 they are similar and their activity is almost same. So, nitro group could be a new way of treatment. Evaluation of their cytotoxity is in progress. This structure activity relationship (SAR) could have important implications for further drug development of the oxadiazole-2-oxides against schistosomiasis. The oxadiazole-2-oxide core is a class of NO donating compounds [22]. These compounds show us that schistosomiasis may have other targets, while different compounds work on different target group. The killing activities were done against the adult worms. This study helps us to synthesize some novel oxadiazole-2-oxide analogues to kill the worm also their structure activity relationship with it. There is a great chance to combined therapy with these compounds to control the schistosomiasis.

Conclusion

The designs and synthesizes of novel 1,2,5-oxadiazole-2-oxide analogues are relatively simple in structure and easy to prepare and could be used for preparation of medicaments for treatment of schistosomiasis, and have the same effect as commercial drugs and can overcome the poor efficacy of the existing anti-schistosomiasis drug-induced drug resistance or ineffective treatment. The only chemotherapy PZQ has the potential of risk to prevent widespread of schistosomiasis all over the world. There is an urgent need of new agent, which can work against both juvenile and adult worms. We should select one suitable and appropriate candidate to developed and employed. In this work, we studied about 1,2,5-oxadiazole-2-oxide and its related previous published journal. We believe its analogue can be a potential candidate for treatment of schistosomiasis. Some of these were shown very good result during the *in-vitro* process. The progress regarding *in vivo* activity and toxicity will be reported later on.

Acknowledgement

This work was supported by grants from the National Natural Science Foundation of China (Nos. 30972581, 8120316), the Natural Science Foundation of Jiangsu Province, China (Nos. BK2012544, BK20151120), the Laboratory Research of Parasitic Disease Prevention and Control Platform (No. wk014-002), and Jiangsu Science and Technology Department (No. BM2015024).

References

- Allen GPR, Adrian CS, Richard Olds G, Yuesheng L, Gail MW, et al. (2002) Schistosomiasis. N Engl J Med 346: 1212-1220.
- Marianette TI, Remigio MO, Thao NPC, David UO, Allen GPR (2014) Prevention and control of schistosomiasis: A current perspective. Res Rep Trop Med 5: 65-75.
- Utzinger J, Becker SL, van Lieshout L, van Dam GJ, Knopp S (2015) New diagnostic tools in schistosomiasis. Clin Microbiol Infect 21: 529-542.
- 4. Olveda DU, Li Y, Olveda RM, Lam AK, Chau TN, et al. (2013) Bilharzia: Pathology, diagnosis, management and control. Trop Med Surg 1.
- Ahmed AS, Anton S, Craig JT, James I, Christopher PA, et al. (2008) Identification of oxadiazoles as new drug leads for the control of schistosomiasis. Nature Medicine 14: 407-412.
- Chen MG (1991) Relative distribution of Schistosoma japonicum eggs in the intestine of man: A subject of inconsistencies. Acta Trop 48: 163-171.
- Chai JY (2013) Praziquantel treatment in trematode and cestode infections: An update. Infect Chemother 45: 32-43.
- 8. Weller PFLK (2005) Diagnosis and treatment of schistosomiasis.
- Herwaldt BL TL, Van Pelt W, Tsang VC, Bruce JI (1995) Persistence of Schistosoma haematobium infection despite multiple courses of therapy with praziquantel. Clin Infect Dis 20: 309–315.
- Fallon PG, Doenhoff MJ (1994) Drug-resistant schistosomiasis: Resistance to praziquantel and oxamniquine induced in *Schistosoma mansoni* in mice is drug specific. Am J Trop Med Hyg 51: 83-88.
- Wang WL, Song LJ, Chen X, Yin XR, Fan WH, et al. (2013) Synthesis and SAR studies of praziquantel derivatives with activity against *Schistosoma japonicum*. Molecules 18: 9163-9178.
- Li-Jun S, Huan L, Wen-HF, Gu-Ping W, Xu-Ren Y, et al. (2016) Oxadiazole-2oxides may have other functional targets, in addition to SjTGR, through which they cause mortality in *Schistosoma japonicum*. Parasit Vectors 9: 26.
- Treger RS CA, Rai G, Maloney DJ, Simeonov A, Jadhav A (2012) Oxadiazole 2-oxides are toxic to the human hookworm, *Ancylostoma ceylanicum*, however

J Microb Biochem Technol, an open access journal ISSN: 1948-5948

glutathione reductase is not the primary target. Int J Parasitol Drugs Drug Resist 2: 171-177.

- 14. Darren JG, Allen GR, Yue-Sheng L, Donald PM (2011) Diagnosis and management of schistosomiasis. BMJ 342: d2651.
- Capron A, Dessaint JP (1985) Effector and regulatory mechanisms in immunity to schistosomes: A heuristic view. Annu Rev Immunol 3: 455-476.
- Doenhoff M, Utzinger J (2008) Praziquantel: Mechanisms of action, resistance and new derivatives for schistosomiasis. Curr Opin Infect Dis 21: 659-667.
- Pavlin BI, Kozarsky P, Cetron MS (2012) Acute pulmonary schistosomiasis in travelers: Case report and review of the literature. Travel Med Infect Dis 10: 209-219.
- Keiser J, Utzinger J (2012) Antimalarials in the treatment of schistosomiasis. Curr Pharm Des 18: 3531-3538.

- Hou XY, Gray DJ, Balen J, Luo XS, He YK, et al. (2008) A randomized, doubleblind, placebo-controlled trial of safety and efficacy of combined praziquantel and artemether treatment for acute *Schistosomiasis japonica* in China. Bull World Health Organ 86: 788-795.
- 20. Navaratnam AM, Sousa-Figueiredo JC, Stothard JR, Kabatereine NB, Fenwick A, et al. (2012) Efficacy of praziquantel syrup versus crushed praziquantel tablets in the treatment of intestinal schistosomiasis in Ugandan preschool children, with observation on compliance and safety. Trans R Soc Trop Med Hyg 106: 400-407.
- 21. Organization WH (2014) Schistosomiasis: Number of people treated in 2012. Wkly Epidemiol Rec 89: 21-28.
- 22. Gasco A, Sorba G, Di Stilo A, Calvino R (2014) NO donors: Focus on furoxan derivatives. Pure Appl Chem 76: 973-981.